

Super Slim

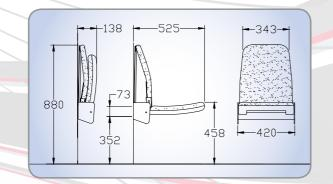
Wall or bulkhead folding seat that folds away to 140mm against the wall.



- Hidden gas struts hold the seat in either the up or down position
- Moulded plastic base to protect the seat from wheel chairs in the fold-away position
- Excellent appearance and comfort with full depth contoured cushion and back rest
- Seat covers easily replaced
 no special tool required
- Matching seat trim

Super Slim Specifications

wall mounted	
Seat width	420mm
Seat weight	9 5ka





RAIL SEATS



130 Northcorp Blvd Broadmeadows VIC 3047 Phone: (03) 9350 7277 Facsimile: (03) 9350 7344

Facsimile: (03) 9350 7344 International Phone: 61-3-9350 7277 International Facsimile: 61-3-9350 7344 Internet: Info@mcconnellseats.com.au www.mcconnellseats.com.au SYDNEY OFFICE: 0412 351 184

Note: All drawings and measurements should be used as a guide only.

mcconnellseats.com.au

MCConnell

A reputation built on safety & comfort

MCS013_Rail_Seats_Bro_4pp.indd 1-2



VLocity Rail Seat

"The ultimate in luxury seating for regional and intercity rail applications"



Features

- Your passengers will experience spacious comfort in this market leading seat
- Engineered and manufactured to meet impact and passenger protection regulations
- Cutting edge manufacturing techniques that combine attractive and functional style with passenger comfort and safety
- High quality, dual density moulded cushion and back foams are ergonomically contoured
- Unique folding arm rest provides uncluttered aisles and comfortable passenger access to and from seat place
- Extensive range of fabrics and designs

Options

- Folding meal tray
- Isle side grab handle









Omega Rail Seat

"World class metro transit seat for rail applications"



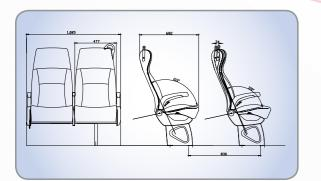
- Engineered and manufactured to meet impact and passenger protection regulations
- The very best in modern, quality manufacturing techniques that combine attractive and functional style with passenger comfort and safety
- Ergonomically designed and injection formed shell is durable and impact resistant
- Formed trim pads are easily fastened and retained within the seat shell
- Sleek modern seat backs are shaped for minimum seat pitch
- Extensive range of seat covers and designs
- Removable trim pads provide low maintenance costs
- Combination of seat places to suit any interior layout

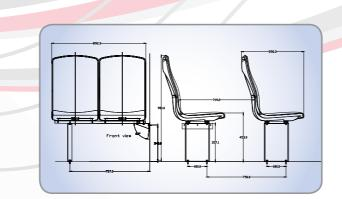
Options

- Isle side grab handle
- Cantilever beam mounting system for triple seat configuration









MCS013_Rail_Seats_Bro_4pp.indd 3-4